Welcome to

City & Guilds of London Art School

Overview

This handbook will be your first point of reference throughout your studies at the Art School for information on your course, the Art School, learning and teaching, student support & services, academic regulations and policies. Copies of the handbooks are kept in the Art School office, your departmental office and the Library, and are always available online via the Art School's Moodle site.

Some of the documents which you will be given whilst studying at the Art School are important and you should keep them, particularly as future employers may wish to see evidence of your achievements. Make sure that you keep:

- the programme specification
- individual unit specifications
- your award certificate this is evidence of the qualification which you have obtained
- your final transcript this is a record of your achievement which lists your grades for the assessments

In addition, you are advised to familiarise yourself with the contents of this Handbook and the associated regulations which are mentioned in it. If you have any questions regarding the information herein, please contact:

the Head of Department, Marina Sokhan m.sokhan@cityandguildartschool.ac.uk

If you have any questions regarding the information herein, please contact your Head of Department, the Principal, Lois Rowe, l.rowe@cityandguildsartschool.ac.uk

Validation

Your course is validated by Ravensbourne University London. The relationship between the University and the collaborative partner is described as a validation. The term validation is used to describe courses which lead to an award of the University but which have been developed by a partner organisation for delivery by the staff of that organisation. As the awarding body the University retains ultimate responsibility for the quality and standards of the awards. Students on validated courses are not enrolled as Ravensbourne

students.

Part One: Course information

Course Information

The Course

The Conservation Department at City & Guilds of London Art School is one of the longest established in the UK, developed after the Second World War to train specialists to restore London's bomb damaged architecture, monuments and museum treasures. It has continued to provide UK museums, historic houses and galleries with the next generation of conservators specialising in three-dimensional cultural artefacts, while many of our graduates also go on to freelance practice in the UK and International contexts.

In the UK, conservation postgraduate study is offered by a relatively small number of Higher Education providers. Alongside championing the specialist hand-skills essential for conservation practice (many of them now on the Radcliffe Endangered Crafts list), the conservation department supports the theoretical and scientific understanding to ensure that what is becoming an 'endangered' subject, is kept thriving and professionally relevant.

With the recent expansion of the Conservation Department, to include new specialist facilities for Books & Paper conservation, the Art School sets out to ensure that London's arts, culture, literary and heritage sector has the skilled professionals needed to preserve and protect our world leading cultural heritage for future generations.

Sitting between CGLAS' other subjects of Historic Carving and Contemporary Fine Art, Conservation is understood as the meeting point of science and art, of tradition; art history; social history; aesthetics; ethics and contemporary practices.

The MA Conservation course supports you to acquire the necessary range of skills to tackle complex and ambitious conservation research and practice. It provides the opportunity to develop the advanced knowledge and professional practice skills required for employment in International contexts and to enter employment as a freelance practitioner or in other senior roles within the industry. The course provides an immersive learning environment supporting you to develop your practice either in books and paper conservation or in the conservation of three dimensional artefacts.

Key to the course's philosophy is an emphasis on advanced level study and research of contemporary conservation practice including laser cleaning alongside an understanding of the traditional craft skills championed by the Art School.

This course has been developed with the input and advice of leading professional practitioners at the British Museum, Museum of London, Fitzwilliam Museum, Tate and National Archives to ensure its professional relevance and the integrity of its subject specialism.

Course Aims

The MA Conservation course aims to:

- provide a specialist education in conservation centred on intensive investigation and exploration of conservation practice;
- promote the meaningful integration of historical, critical, cultural, ethical, professional, technical, social, global and theoretical contexts within conservation;
- enable students to propel their conservation professional practice through critical enquiry, research and analysis that is at/or informed by the forefront of the field of study;
- foster a creative learning environment that supports students from all backgrounds to be pro- active participants in their own learning, preparing them for the challenges of higher level research and/or professional futures in the arts and culture as potential leaders in their field.

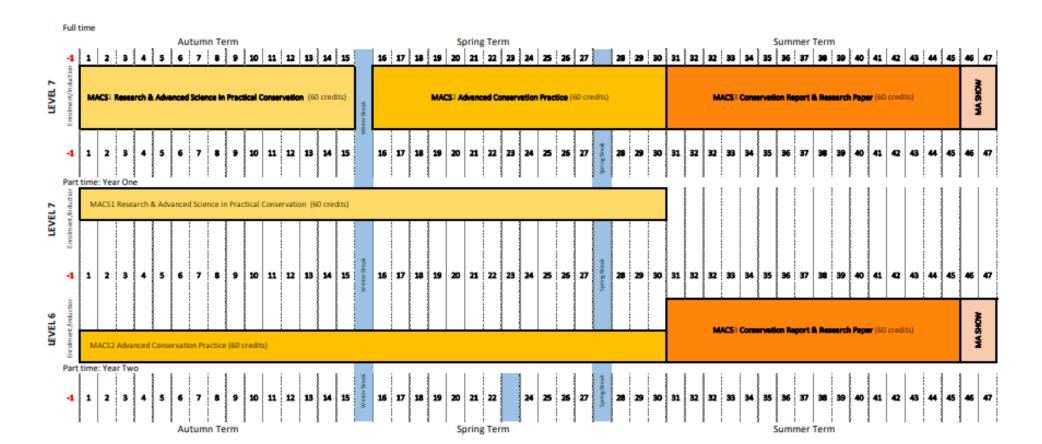
Units and Credits

Your course is based on a modular scheme and validated by Ravensbourne University London. It is delivered over one year full-time or two years part time. The course comprises of 180 credits. Credits are awarded on successful completion of a unit of study. For MA Conservation, each unit of study that you will work on is called a unit and each unit is usually worth 20, 40 or 60 credits. There is an expectation that each credit notionally requires 10 hours of learning. You will need to complete 180 credits (ie, 1,800 hours of learning) to be awarded the MA award.

While the course is designed to be completed as an MA, however, should you need to leave at an earlier stage there are 'exit awards' as described below:

- The first Semester for full time or the first year (two Semesters) for part time students comprises of a unit worth 60 credits.
 Successful completion of this unit results in progression to the next unit, or if you wish to leave at this stage you will have achieved a Postgraduate Certificate in Conservation
- The second Semester for full-time or third and fourth semester (during the second year) for part time students comprises of a unit worth 60 credits. Successful completion of this unit results in progression to the final Semester, or if you wish to leave the course at this stage you will have achieved a Postgraduate Diploma in Conservation

The third Semester for full time or fifth Semester (during the second year) for part time students comprises of a single 60 credit unit and successful completion will result in an MA Conservation.



Research & Advanced Science in Practical Conservation

MACS1	Overview				
Credits	60				
/ ECT value	(30)				
Overview	This unit runs throughout the first semester for a full time student or the first year for part-time students. It will involve you in analysing and assessing treatment options for a complex conservation problem, resulting in your treatment proposal based on a systematic and comprehensive approach to material and contextual research.				
	Building upon your previous professional or educational experience with the conservation of either three-dimensional objects or Books and Paper, the module sets out to provide you with the research methodologies and advanced science together with the supervision required to assess an advanced conservation project.				
	With an emphasis on the technical examination of materials, organic chemistry, diagnosis of issues and testing of measures to control the causes of material deterioration, the module aims to provide you with a strong foundation in all aspects of remedial and preventive conservation in your subject specialism.				
	On successful completion of this unit you are able to synthesise and evaluate scientific data, determine the cause of degradation of materials and present a comprehensive analysis and initial plan for remedial conservation treatment.				
Learning Outcomes	In order to successfully complete this unit your work should demonstrate:				
	 A systemic knowledge of developments in conservation science and current issues at the forefront of remedial conservation practice; 				
	2. comprehensive understanding and application of materials' examination and analysis for conservation practice;				
	 a synthesis of critical evaluation, research and practical knowledge used to make sound judgements about complex conservation problems; 				
	4. evaluation and critique in the deployment of methodologies and professional working practices.				

Learning Hours	600		
	Scheduled	20%	
	Independent	80%	

Essential References Essential books and journals

Students will be expected to make full use of the Conservation Library at the Art School to support each decision they take during this unit, under the supervision and guidance of staff.

Baglioni, P. and Chelazzi, D. 2013. Nanoscience for the Conservation of Works of Art, Cambridge: RSC Publishing.

Christie, R. 2014. Colour Chemistry. 2nd edition. Cambridge: RSC Publishing.

De Hoffmann, E, 2007. Mass Spectrometry Third Edition: Principles and Applications, 3rd Edition Wiley-Interscience

Dillmann, P. 2013, Corrosion and Conservation of Cultural Heritage Metallic Artefacts European Federation of Corrosion (EFC) Series

Edwards, H. and Vandenabeele, P. 2012. Analytical Archaeometry: Selected Topics. Cambridge: RSC Publishing.

Greaves, J, 2013. Mass Spectrometry for the Novice, Pap/Cdr edition, CRC Press

Liturmy, E.P. 2010, Limestone in the Built Environment: Presentday Challenges for the Preservation of the Past, Geological Society **Special Publications**

May, E. and Jones, M. 2006. Conservation Science: Heritage Materials. Cambridge: RSC Publishing.

Potts, P.J. and West, M. 2008. Portable X-ray Fluorescence Spectrometry: Capabilities for In Situ Analysis. Cambridge: RSC publishing

Sackler, A.M. 2005. Scientific Examination of Art: Modern Techniques in Conservation and Analysis. Washington DC: National Academies Press.

Whitmore, P.M. 2002, Contribution to Conservation Science: a collection of Robert Feller's published studies on artists' paints, paper, and varnishes. Pittsburgh, PA: Carnegie Mellon University Press

Specific chapters and journal articles

Reading is assigned during the module.

Norman S. Allen and others, "Solution Flash Photolysis and Light Stability of Anthraguinone and Azo Dyes in Epoxy Resins," Polymer Photochemistry, v. 5, 1984, pp. 411-418,

Susan M. Bradley and S. E. Wilthew, "The Evaluation of Some

Polyester and Epoxy Resins Used in the Conservation of Glass," in ICOM Committee 11 for Conservation, 7th Triennial Meeting, Copenhagen, 10–14 September 1984

Susan M. Bradley, "Evaluation of Hxtal NYL-1 and Loctite Adhesives for Glass Conservation," in ICOM Committee for Conservation, 9th Triennial Meeting, Dresden, German Democratic Republic, 26–31 August 1990, Preprints, ed. Kirsten Grimstad, Los Angeles: ICOM Committee for Conservation, 1990, pp. 669–674.

Zdravko Barov and Frank Lambert, "Mechanical Properties of Some Fill Materials 10

Digital sources

www.icon.org.uk

www.iic.org.uk

www.iccrom.org

www.aic.org

www.icom-cc.org

cool.conservation-us.org/ Conservation Distlist

www.getty.edu/conservation/search/publications www.tandfonline.com/

(Journal of Architectural Conservation) www.collectionslink.org.uk

www.museumsassociation.org.uk

	Learning & teaching	MACS1
Learning & Teaching methods	The unit will be taught through lectures, tutorials and project supervision including guidelines to relevant research methodologies	
Indicative content	Induction will introduce you to:	
	 Postgraduate level study the Art School the Student Handbook the Library and Moodle 	
	The unit's aims and schedule will be introduced and tutors will introduce themselves and how they will work with you during the course. Introduction to Health and Safety and good studio practice will also be discussed with an induction arranged by the Site Manager.	
	Lectures will include subjects such as contemporary techniques of artificial ageing, application of SEM and mass-spectrometry, FTIR	

and technologies of conservation for specific materials.

Contextual reading, materials analysis, scientific testing, critical assessments of processes employed with presentation and discussion of outcomes.

Case studies of treatment; documentation workshops.

	Assessment	MACS1
Method of assessment	Assessment will be based on the presentation of work produced during the unit including developmental, practical and contextual research material with completed project work.	
Requirements	You should submit:	
	 a professionally oriented treatment proposal report that includes: log book entries recording the outcome of practical exercises reflection and evaluation of material examinations outline of related science and contextual research supporting your treatment proposal documentation of your findings a 500-750 word evaluation report 	
Alternative forms of assessment	These are the standard requirements for the assessment of this unit. Alternative forms of assessment will be detailed in the unit or project brief for those students who possess a needs assessment for specific learning difficulties, such as dyslexia and dyspraxia. For students with other specific learning difficulties, such as AD(H)D, or students with a disability, alternative forms of assessment will be designed in relation to your individual needs' assessment.	
Date & time	Formative Assessment takes place midway through the unit in the form of a one-to-one tutorial with your Personal Progress Tutor, while the Summative Assessment takes place at the end of the unit and will involve a number of tutors reviewing all of the work that you submit for assessment. The week, date and time of your summative assessment will be notified in unit briefings and detailed on Moodle.	
Academic good practice	Submissions that are considered to be the result of collusion or plagiarism or other forms of academic misconduct will be dealt with under the Art School's 'Upholding of Academic Integrity' Policy, and penalties may involve the loss of academic credits. Except where the assessment of an assignment is group based, the final piece of work that is submitted must be your own work. You must ensure that you acknowledge all sources you have used. You will find very useful guidance on good academic practice and avoiding plagiarism on the Course Moodle site, while there are also hard copy leaflets on Referencing available in the library.	

Marking Criteria

The criteria used in marking are set out in the matrix below. Your grade for the unit will be determined by your achievement of each of the learning outcomes when judged against the marking criteria and grade descriptors.

		FAIL					
Grade	Distinction	Merit	Merit Pass				
	85-100% 70-	84% 60-69%	50-59%	40-49%	1-39%	0%	
Marking Criteria	examples that demonstrate how well the Learning Outcomes have been, met. There is consistent and strong evidence with outstanding examples that demonstrate how well the Learning Outcomes have been, met.	There is substantial evidence with some very good examples that demonstrate how well the Learning Outcomes have been met There is substantial and strong evidence with excellent	There is adequate evidence with some good examples that demonstrate how well the Learning Outcomes have been met	There is limited evidence with some examples of potential to demonstrate how well the Learning Outcomes have	There is inadequate evidence to demonstrate how well the Learning Outcomes have been met	No work submitted to demonstrate how well the Learning Outcomes have been met	
Learning Outcomes	current issue	A systematic knowledge of developments in conservation science and current issues at the forefront of remedial conservation practice; Comprehensive understanding and application of materials' examination and analysis for conservation practice;					
3.	A synthesis c	A synthesis of critical evaluation, research and practical knowledge used to make sound judgements about complex conservation problems;					
4,	Evaluation and critique in the deployment of methodologies and professional working practices.					nd	
Feedback		Written and verbal feedback will be provided within 20 working days of the summative assessment.					

Advanced Conservation Practice

MACS2	Overview
Credits	60
/ ECT value	(30)
Overview	This unit runs throughout the second semester for full time students or the first and second semester of the second year for students taking the part time mode. It focuses on the remedial treatment of a complex conservation project based upon your research findings and treatment proposal established during the first module. You will be required to work independently to design and implement a comprehensive programme for remedial conservation in relation to your project, working systematically towards informed and creative solutions to the conservation issues that you face.
	During the module you are expected to develop your practical and analytical skills to an advanced level enabling you to develop and evaluate methodologies for complex conservation projects. You will be able to develop your project management skills in all areas associated with conservation projects, including: project administration; planning; liaison with clients; communication of specialist information to both specialist and non-specialist audiences; project finances and contingency planning for display and relocation. Towards the end of the unit you will devise a maintenance programme based upon your findings for the storage, display and on-going care of the object.
Learning Outcomes	In order to successfully complete this unit your work should demonstrate:
	 a conceptual understanding of the ethics, theory, context and practical solutions in relation to a complex conservation problem;
	 decision-making and application of appropriate creative and systematic solutions to complex conservation issues;
	3. initiative, personal responsibility, management and administration of an advanced conservation project.
Learning Hours	600
	Scheduled learning and teaching activities:

	Guided independent learning: 80%
Essential References	Essential Books & journals
	Students will be expected to make full use of the Conservation Library at the Art School to support each decision they take during this unit, under the supervision and guidance of staff.
	Useful libraries: The National Art Library at the V&A: a specialist collection focusing on art and art history.
	The British Library: comprehensive coverage of scholarly books; also offers access to numerous electronic resources.
	Digital sources
	www.icon.org.uk
	www.iic.org.uk
	www.iccrom.org
	www.aic.org
	www.icom-cc.org
	cool.conservation-us.org/ Conservation Distlist
	www.getty.edu/conservation/search/publications
	www.tandfonline.com/ (Journal of Architectural Conservation)
	www.collectionslink.org.uk
	www.museumsassociation.org.uk

	Learning & teaching	MACS2
Learning & Teaching methods	The unit will be delivered with a range of learning and teaching methods including: seminars, supervision and tutorials, selfmanaged research.	
Indicative content	The unit will include: reviews of working procedures; testing of treatment proposals; reflection on progress; contextual reading; test exercises; conservation treatment of artefacts; recording of treatments and outcomes; evaluation of treatments using the log book.	
	Assessment	MACS2
Method of assessment	Assessment will be based on the submission of the treated object and a 15-20 min presentation	

Submission	You should submit:
Requirements	 conservation project remedially treated object log book entries recording the process of treatment a 750-1,000 word evaluation report
Alternative forms of assessment	These are the standard requirements for the assessment of this unit. Alternative forms of assessment will be detailed in the unit or project brief for those students who possess a needs assessment for specific learning difficulties, such as dyslexia and dyspraxia. For students with other specific learning difficulties, such as AD(H)D, or students with a disability, alternative forms of assessment will be designed in relation to your individual needs' assessment.
Date & time	The week, date and time of your assessment will be notified in unit briefings and detailed on Moodle.
Academic good practice	Submissions that are considered to be the result of collusion or plagiarism or other forms of academic misconduct will be dealt with under the Art School's 'Upholding of Academic Integrity' Policy, and penalties may involve the loss of academic credits. Except where the assessment of an assignment is group based, the final piece of work that is submitted must be your own work. You must ensure that you acknowledge all sources you have used. You will find very useful guidance on good academic practice and avoiding plagiarism on the Course Moodle site, while there are also hard copy leaflets on Referencing available in the library.
Marking Criteria	The criteria used in marking are set out in the matrix below. Your grade for the unit will be determined by your achievement of each of the learning outcomes when judged against the marking criteria and grade descriptors.

			P.A	ASS			FAIL	
Grade		Distino	tion	Merit	Pass		_	
		85-100%	70-84%	60-69%	50-59%	40-49%	1-39%	0%
Marking Criteria		There is consistent and strong evidence with outstanding examples that demonstrate how well the Learning Outcomes have been met	There is substantial and strong evidence with excellent examples that demonstrate how well the Learning Outcomes have been met	There is substantial evidence with some very good examples that demonstrate how well the Learning Outcomes have been met	There is adequate evidence with some good examples that demonstrate how well the Learning Outcomes have been met	There is limited evidence with some examples of potential to demonstrate how well the Learning Outcomes have	There is inadequate evidence to demonstrate how well the Learning Outcomes have been met	No work submitted to demonstrate how well the Learning Outcomes have been met
Lear Outc	1.	•		nding of the e		•	t and pra	ictical
Learning Outcomes	2.	Decision-making and application of appropriate creative and systematic solutions to complex conservation issues;				ematic		
	3.	Initiative, personal responsibility, management and administration of an advanced conservation project.			n of an			
Feedback				verbal feedba ummative ass	•	rovided w	ithin 20 v	working

Conservation Report

& Research Paper

MACS3	Overview
Credits	60
/ ECT value	(30)
Overview	This unit runs throughout the third semester for full time students. For part time students they may choose to either take this unit at a full-time pace during the third semester of the second year, submitting alongside full time students in September of take this unit over the third semester of the second year and the first semester of the third year, submitting their work in February.
	Following the remedial treatment of a complex conservation project completed in the previous semester, this unit focuses on the writing of the conservation report and proposal for future care, as well as the preparation of a research paper based on your findings during the project. You will be required to work independently in preparing this material to a high professional standard, while tutorials will review work in progress and suggest related case studies and examples of conservation reports and related literature to support your progress on the unit.
	You are expected to develop your ability to analyse your own findings, edit and select appropriate documentation and communicate complex data and specialist research to both specialist and non-specialist audiences.
Learning Outcomes	In order to successfully complete this unit your work should demonstrate:
	 a comprehensive understanding of the relevant historical and cultural contexts, working methodologies and techniques and professional implications;
	 synthesis, reflection, evaluation, interpretation and the appropriate presentation of research findings in visual and written forms;
	3. effective employment of research methodologies appropriate for advanced conservation practice and reporting.
Learning Hours	600
	Scheduled learning and teaching activities 20%
	Guided independent learning 80%

Essential References	Essential books & journals	
	Biggam, J. 2011. Succeeding With Your Master's Dissertation: A Step-ByStep Handbook, Open University Press	
	Day, R.A. and Gastel, B. 2011. How to write and publish a scientific paper.	
	7th edition. Cambridge: Cambridge University Press.	
	Day, R.A. and Sakaduski, N. 1992. Scientific English: A guide for scientists and other professionals. 3rd edition. Oxford: Greenwood.	
	Ridley, D. 2012 The Literature Review: A Step-By-Step Guide For	
	Students. 2nd Revised edition. Sage Publications Ltd	
	Wallace, M. 2011. Critical Reading and Writing for Postgraduates. 2ndRevised edition. Sage Publications Ltd	
	Digital sources	
	www.icon.org.uk	
	www.iic.org.uk	
	www.iccrom.org	
	www.aic.org	
	www.icom-cc.org	
	cool.conservation-us.org/ Conservation Dis list	
	www.getty.edu/conservation/search/publications www.tandfonline.com/	
	(Journal of Architectural Conservation) www.collectionslink.org.uk	
	www.museumsassociation.org.uk	
	Learning & teaching	MA
Learning & Teaching methods	The unit will be delivered with a range of learning and teaching methods including: seminars and tutorials, self-managed research.	
Indicative content	The unit will include proposing the structure and content of the report; documentation of treatment outcomes; contextual research and reading; collation; cross checking; writing up findings; preparation of an illustrated research paper for public dissemination for example at a conference/symposium presentation.	
	Assessment	MA
Requirements	You should submit work based on the unit comprising:	
•		

1. A conservation report that clearly communicates the extent of the remedial conservation treatment with documentation of findings and decisions made. The report should conform to

good academic practice and be 7,000 & 9,000 words in length.
Research paper that articulates and illustrates an aspect of the research findings as a presentation /conference paper. The paper should conform to good academic practice and be 1,250-1,750 words in length.

Alternative forms of assessment

These are the standard requirements for the assessment of this unit. Alternative forms of assessment will be detailed in the unit or project brief for those students who possess a needs assessment for specific learning difficulties, such as dyslexia and dyspraxia. For students with other specific learning difficulties, such as AD(H)D, or students with a disability, alternative forms of assessment will be designed in relation to your individual needs' assessment.

Date & time

The week, date and time of your assessment will be notified in unit briefings and detailed on Moodle.

Academic good practice

Submissions that are considered to be the result of collusion or plagiarism or other forms of academic misconduct will be dealt with under the Art School's 'Upholding of Academic Integrity' Policy, and penalties may involve the loss of academic credits. Except where the assessment of an assignment is group based, the final piece of work that is submitted must be your own work. You must ensure that you acknowledge all sources you have used. You will find very useful guidance on good academic practice and avoiding plagiarism on the Course Moodle site, while there are also hard copy leaflets on Referencing available in the library.

Marking Criteria

The criteria used in marking are set out in the matrix below. Your grade for the unit will be determined by your achievement of each of the learning outcomes when judged against the marking criteria and grade descriptors.

Grade		PASS			FAIL			
		Distinction		Merit	Pass			
	O		70-84%	60-69%	50-59%	40-49%	1-39%	0%
Marking Criteria		There is consistent and strong evidence with outstanding examples that demonstrate how well the Learning Outcomes have been met	There is substantial and strong evidence with excellent examples that demonstrate how well the Learning Outcomes have been met	There is substantial evidence with some very good examples that demonstrate how well the Learning Outcomes have been met	There is adequate evidence with some good examples that demonstrate how well the Learning Outcomes have been met	There is limited evidence with some examples of potential to demonstrate how well the Learning Outcomes have	There is inadequate evidence to demonstrate how well the Learning Outcomes have been met	No work submitted to demonstrate how well the Learning Outcomes have been met
A conceptual understanding of the ethics, theory, context and practice solutions in relation to a complex conservation problem;				ical				
Outcomes		vecision-making and application of appropriate creative and systematic solutions to complex conservation issues;						
	Initiative, personal responsibility, management and administration of an advanced conservation project.				of			
Feedback	Feedback Written and verbal feedback will be provided within 40 working days of the summative assessment.				orking			

Part Two: Learning & Teaching Learning and Teaching



Learning & Teaching Strategy

The Art School provides a high level of staff contact time so that our students receive the intensive tuition and individual attention that we believe our subjects require. As active professionals and experts in their subjects, our tutors are committed to teaching at the Art School and enthusiastic about working with our students because of the level of critical engagement and the high standard of work.

We prioritise skill-based teaching and cultivate knowledge and curiosity in the historical and contemporary contexts of our subjects. The relationships between tradition and innovation and the interaction between the different subjects provide important insights and this is supported through the shared study centres of Drawing and Art Histories.

Learning is supported in a number of ways through lectures, group discussion, tutorials, seminars, field trips, workshops, demonstrations and group critiques as well as individual

supervision of projects. You will be encouraged and supported to

develop your research and practice skills and to develop communication skills to articulate your ideas, proposals and document your work through writing, verbal presentations, and visual recording. As the course progresses your knowledge of historical, theoretical and cultural issues will provide you with an invaluable frame of reference to understand and develop your practice.

Courses are delivered in the departmental studios and in workshops through projects /course units, group and seminar discussion, and tutorials. You will be encouraged to take increasing responsibility for your own learning and as the course develops, you will evaluate your learning and progress in seminars, studio discussion, critiques, and tutorials.

The Art School's Learning & Teaching Strategy can be accessed in full on Moodle>Policies & Procedures.

Definition of Terms

In this section you will find the Art School's definition of various terms you will hear in your day-to-day learning experience at the Art School.

Tutorials

All members of staff have responsibility for the welfare of any Art School student; this is known as Duty of Care. In addition to this you can expect:

- 1) a named Pastoral Tutor who is a point of contact for matters of a personal nature that may impact on your studies; and
- 2) a named Personal Progress Tutor responsible for supporting you in areas relating to your academic progress, through:
 - a) the systematic monitoring of your progress with an agreed record in writing; and
 - b) the discussion of unit specific and general progress.

The tutorial system is integral to the course. In addition to the frequent contact time that you have with tutors through either sign up tutorials or tutor supervised sessions, there are at least two formally arranged tutorials for you per term with a tutorial report written each term recording your progress and advice given.

While each of the roles are clearly defined with distinct responsibilities, it is possible for you to be allocated the same person for your Pastoral Tutor as for your Personal Progress Tutor. For more information on tutorials, see the Art School's Tutorial Policy, available to access on Moodle>Policies & Procedures.

Pastoral Tutor

Your Pastoral Tutor will have knowledge of the support services available, the Art School's processes and procedures and your curriculum in order to advise and support you in how best to manage the implications of personal matters. You will be notified of the name and contact details of your Pastoral Tutor in the first

few days of study at the Art School. This is important to assure

that you are aware of the opportunity to discuss any personal concerns, and with whom, should it be necessary at any time. The need for Pastoral Tutorials is variable and unpredictable, though it is usually relatively low. Should you need to see your Pastoral Tutor you should contact them directly by their cityandguildsartschool.ac.uk email to book a meeting.

Personal Progress Tutorial

Conducted between you and your Personal Progress Tutor, reviewing your progress and monitoring development with reference to a portfolio of your work in progress. To get the most out of tutorials you are advised to prepare for them in advance. It is advisable to have all of the material you wish to discuss with you in an easily accessible form, a list of the key things that you consider you have achieved and a list of the areas you wish to examine through discussion.

Group Tutorial

Involves a group of students and staff or visiting specialists. The emphasis is on the sharing of experience and the critical examination of work to which all contribute. Differing solutions to project work are examined, encouraging working as a team, group debates and critical response.

Seminar

Can be either staff- or student-led. Involves a group of students with a member of staff, seeking to explore and expand an aspect of course work and encourage debate. Seminars may be based on specific reading or following the study of an artefact or exhibition. They help to define the critical framework and to develop your confidence in the expression of your opinions and engage you in critical discourse with your peers.

Studio Seminar

Studio seminars are normally conducted by a member of the studio staff, they sometimes may be student-led, under the guidance of a tutor. These seminars offer you the opportunity to discuss your own and other's work together with wider issues concerning the history and theory of art in a formal and critical manner. They also provide opportunity for you to formulate your ideas, to promote an exchange of views and encourage speculative discourse.

Lecture

Given to student groups by staff and visiting speakers presenting a body of information in a formal way. They provide a common taught element to a group of students. To get the most out of Lectures you should understand your own role as an active participant by taking notes, identifying areas to follow up with research after the lecture and by engaging in the questions and answers session at the conclusion of the lecture.

Projects

These are tutor-instigated elements of teaching, introducing a range of differing standpoints. They are intended to enhance the student's understanding, skills and knowledge, to encourage discussion and debate between students and between staff and

students, and to promote personal research. At the end of each project there is a critical review of the work produced.

Live Project

Provide you with an opportunity to participate in commissions or other forms of working with a client to a deadline. They enable you to experience the pace, responsibilities and issues associated with professional work in your subject area.

Collaborative Project Provides opportunities for you to work on similar projects, both jointly or concurrently, developing and exchanging ideas and experiences.

Critical Review

Crits are usually led by a tutor with a group of students, normally in discussion of studio based work. They provide useful opportunities for you to engage in discussion surrounding your own work and that of your peers. For Fine Art there may be an emphasis on methods of presentation and how an artwork is 'read'.

Written Submissions

Written submissions come in a range of forms. Whether they are essays, written reports, proposals or evaluation documents, they are intended to enable you to develop your study and research skills and your ability to express concepts, findings and arguments coherently in written form.

Dissertation/Thesis

Generally, the culmination of the written theoretical and historical components of the course. You will be supported through individual and group tutorial supervision and through sessions led by the Library regarding referencing and citation.

Workshop /demonstration

Instruction in skills provided by staff and specialist visitors, often supported by technical staff, who use demonstration and example as a method of teaching the characteristics of materials, sound working practice and techniques.

Gallery /Museum **Visits**

The Art School takes full advantage of its central location to utilise the city's cultural resources. Group visits under staff supervision to galleries and/or museums are organised while you are also encouraged to seek out specific artefacts/ artworks and exhibitions through tutorial advice as well as your own research.

Study Trips

Conservation and Historic Carving students may attend the annual Art Histories study trip to Venice, staying at the Giorgio Cini Foundation on the Island of San Giorgio Maggiore. Fine Art students may also benefit from an organised study trip to a European City. Such trips are usually carefully organised and engage you in an intensive few days of visits, talks, drawing and research.

Moodle

The Art School's online learning platform is Moodle, available at moodle.cityandguildsartschool.ac.uk Moodle acts as your own personal website for your time at City & Guilds Art School. It is where you can go to access all sorts of information, including: Course information: timetables, project briefs, forms

- Lecture notes, presentations, recordings, and readings
- Online assessment
- Research & study skills: essay writing, referencing & citation
- Access to Learning information Bursary and prize information
- News and updates

As it is used to communicate news and updates regarding your courses, make sure that you regularly check Moodle for announcements and information (e.g. timetable changes). All students will receive an induction to Moodle during your first weeks at the Art School. For more information on or assistance, contact the Librarian.

Writing Fellow

As part of the Royal Literary Fund's Fellowship Scheme, a Writing Fellow is available two days a week during term time ,to offer support for any student who wishes to received advice on good writing practice for specific purposes, be it for written assignments, personal statements or grant applications. Email writingfellow@cityandguildsartschool.ac.uk to make an appointment.

Referencing

Referencing is an important part of any written assessment, as the method by which you acknowledge the background reading and research that you have done to inform your argument. When writing an essay, you need to provide sufficient information about this background reading so that the person assessing your work can identify your sources. Proper referencing is also important as a way of avoiding *plagiarism* (the presentation of someone else's work and/or ideas as one's own). Plagiarism is a serious academic offence, and will result in a formal investigation.

In order to provide students with direction and support with referencing, the Library has produced a guide to referencing and citations, based on the Harvard system. It can be accessed on the Library's Moodle page.

Assessment

Assessment is another word for judgement and is an integral part of the learning process. In teaching we use three forms:

Types of assessment Diagnostic

Usually occurs early on in a unit; through tutorial discussion, project work and/or a skills audit, your tutor will work with you to identify your strengths as well as areas for improvement or further exploration.

Formative

Focuses on looking forward at the development of your work. It usually occurs part way through a unit, for example in a *Progress* Tutorial or through a group presentation. Tutors will advise you on areas for improvement, for development, for consideration, and indicate your strengths and any areas for concern with your work-

in-progress. Feedback from formative assessment will concentrate on ways that you can improve your work in relation to the learning outcomes of the unit.

Summative

Is applied to work submitted for unit assessment. Feedback from summative assessment identifies achievement against the learning outcomes. While the main focus is looking back at the work from the unit, there will also be some advice on areas for development.

Forms of assessment The different forms of assessment can be applied through:

Self-Assessment

Which is undertaken by you. In addition to the process of constant self-assessment intrinsic to learning and making work, there are occasions when you will be required to conduct formal selfassessment, for example by completing a Self-Evaluation form.

Peer-Assessment

Or Peer-evaluation may be undertaken by a fellow student, or a group of students. This may occur informally during critiques and seminars or at the end of a unit.

Tutor Assessment

Is undertaken for all formal assessments of your work. Sometimes this is in conjunction with self and or peer-assessment.

Means of assessment The work you should submit for formal assessment will always be clearly communicated as assessment Requirements. Marks are determined by assessing the extent to which your work demonstrates the unit Learning Outcomes and Marking Criteria.

> There are two ways in which the assessment work /requirements may be assessed:

Component

Assessment provides an individual mark for each separate Requirement, with an overall unit grade determined through a predetermined, mathematical formula.

Holistic

Assessment (typically a portfolio of work) considers all of the Requirements as a single body of work, providing the unit grade.

What to submit for Assessment

Specific requirements for the display and presentation of work, oral and written presentations will be indicated in each unit specification and any related project briefs.

These will be discussed and explained in Unit briefing sessions.

Learning Outcomes & Learning Outcomes are the skills and knowledge that you will be able to demonstrate upon successful completion of each of the

Unit Assessment

units on your course and against which your work will be assessed. The work you submit will be judged against the Learning Outcomes that are detailed in the relevant Unit Specification.

To pass a unit your work will need to demonstrate that all of the Learning Outcomes have been met.

	Pass						
	Distin	ction	Merit	Pass		Fail	
Grade	85-100%	70-84%	60-69%	50-59%	40-49%	1-39%	0%
Marking Criteria	There is consistent and strong evidence with outstanding examples that demonstratehow well the Learning Outcomes have been met	strong evide it examples vell the Lear have been	7 0, 0,	with s strate omes h	ence, otentia otentia le Lear been	There is inadequate evidence to demonstrate how well the Learning Outcomes have been met	No work submitted to demonstrate how well the Learning Outcomes have been met

Assessment process

In terms of procedure, for all units on the course, the following stages are adhered to:

1

 Work is assessed by a range of staff including your tutor, to get different perspectives on your achievement; this may involve team marking, or double marking

2

 Marks are discussed and agreed amongst tutors

3

 External Examiners review a sample of work across the spectrum of achievement

4

 Marks are provisional until confirmed by the Examination Board, usually at the end of the Academic year

Assessment Deadlines

In order to be awarded the full marks your assessment submission deserves, you must ensure your work satisfies the learning outcomes, assessment requirements and deadlines provided.

While any work submitted late will be assessed and you will receive an indicative mark, it will be recorded as a 'Late Submission' with any mark capped at 50% on your student record.

If you believe that either the quality or completeness of your work may have been effected by other factors such as health or circumstances outside of your control, please seek guidance on the

submission of Extenuating Circumstances. Advice is available on how to make an application from Access to Learning or from the Office Administration team. Forms are available in the Art School office and can be downloaded from Moodle>Art School Office Information.

If you believe that you have an on-going condition that impacts upon your work you are advised to seek guidance from Access to Learning as early as possible.

Please be advised that there are no extensions to deadlines.

There is an Extenuation Panel that meets as needed to deal with both claims for extenuation and consideration of academic misconduct. Every claim for extenuation should be supported by appropriate documentary evidence (eg, a doctor's letter).

External Examiners

External Examiners are appointed to all courses in order to ensure that our courses are comparable to courses at the same level in other institutions and that the quality and standards of the course are maintained at an appropriate level.

External Examiners do not mark students' work.

External Examiners do however see the assessed work of a sample of students across the full range of attainment (including any failed work) in order to check the appropriateness of standards and the marks awarded. They might also meet students in order to find out their views about the course.

External Examiners write an annual report reflecting upon the course that is used as an important reference for Annual Monitoring.

Grade Descriptors

Following are the detailed Grade Descriptors for each of the MA Classification bands:

Pass with Distinction 85-100%

Evidence of a systematic, precise and profound knowledge and understanding of the subject and its wider contexts and debates with an individual insight and critique in to future developments, issues and methodologies relevant for the subject. Analysis and extensive exploration of self-directed research that potentially contributes new ideas, processes or knowledge to the subject or is ground breaking in a way that would be recognised by subject experts.

Fully realised ambitious goals building upon extensive and consistently outstanding research, reflection, planning and exploration that demonstrates a profound level of personal insight and creative original problem solving. Communication is compelling, demonstrating an exceptional and integrated critical awareness of diverse audiences and contexts.

Evidence of consistent outstanding judgment and decision-making an ability to manage complex issues and unpredictable circumstances to outstanding results. Evidence of consistent outstanding critical awareness, originality, motivation and commitment in the analysis and application of professional working practices. Execution embodies ground-breaking use of technical skills with a profound understanding of the conceptual and ethical contexts of technical choices.

Pass with Distinction

70 -84%

Evidence of a systematic, precise and profound knowledge and understanding of the subject and its wider contexts and debates with an individual insight and critique in to potential future developments or issues for the subject. Analysis and extensive exploration of self-directed research that potentially contributes new ideas, processes or knowledge to the subject or is potentially ground breaking in a way that could be recognised by subject experts.

Fully realised ambitious goals building upon extensive and at times excellent research, reflection, planning and exploration that demonstrates a profound level of personal insight and creative problem solving. Communication is compelling, demonstrating an exceptional and integrated critical awareness of diverse audiences and contexts.

Evidence of outstanding judgment and decision-making and an ability to manage complex issues and unpredictable circumstances to excellent results. Evidence of outstanding critical awareness, originality, motivation and commitment in the analysis and application of professional working practices. Execution embodies potentially ground-breaking use of technical skills with a profound understanding of the conceptual and ethical contexts of technical choices.

Pass with Merit

60 -69%

Evidence of a systematic and extensive knowledge and understanding of the subject and its wider contexts and debates with insight in to potential future developments or issues for the subject. Analysis and exploration of self-directed research demonstrates originality and self-direction in tackling and solving complex problems.

Achievable and mainly ambitious goals are met, building upon extensive and very effective research, reflection, planning and exploration. Communication is persuasive, demonstrating a very good, effective and integrated critical awareness of diverse audiences and contexts.

Evidence of astute judgment and decision-making and an ability to

deal with complex issues and unpredictable circumstances to very good results. Evidence of very good critical awareness, originality, motivation and commitment in the analysis and application of professional working practices. Execution embodies highly effective use of technical skills with a very good understanding of the conceptual and ethical contexts of technical choices.

Pass

50 -59%

Evidence of an accurate knowledge and understanding of the subject and a sound grasp of its wider contexts and debates with some insight in to issues for the subject. Analysis and exploration of self-directed research demonstrates effective self-direction in tackling and solving problems. Achievable and well-constructed goals are largely met, building upon effective research, reflection, planning and exploration. Communication is effective, demonstrating a sound critical awareness of audiences and contexts. Evidence of sound judgment and decision-making and an ability to comprehend, identify and employ solutions for complex issues and unpredictable circumstances. Evidence of a good level of critical awareness, motivation and commitment in the analysis and application of professional working practices. Execution embodies effective use of technical skills with understanding of the conceptual and ethical contexts of technical choices.

Fail

40 - 49%

Evidence of a limited knowledge and understanding of the subject and its wider contexts and debates with little evidence of insight in to issues for the subject. Limited evidence of analysis and exploration of self-directed research and self-direction in tackling and solving problems.

Goals are not met and may be ill judged. Evidence of research, reflection, planning and exploration is lacking with little evidence of its effective employment. Communication is largely ineffective, demonstrating a lack of critical awareness of diverse audiences and contexts.

Judgments and decision-making are not sound and critiques are not well argued. Insufficient evidence of the analysis and application of appropriate professional working practices. Execution demonstrates limited or rudimentary technical skills

with a lack of awareness of the conceptual and ethical contexts of technical choices.

Fail

1 - 39%

Little or no evidence of knowledge and understanding of the subject, its wider contexts, debates and issues. Little or no evidence of analysis and exploration of self-directed research.

Goals are ill judged and not met. Little or no evidence of research, reflection, planning and exploration. Communication is ineffective, demonstrating little or no critical awareness of diverse audiences and contexts.

Judgments, critiques and decision-making are poor. Little or no evidence of the analysis and application of appropriate professional working practices. Execution demonstrates very limited technical skills with a little or no awareness of the conceptual and ethical contexts of technical choices.

Fail

0%

Non-submission

Part Three: The Art School City & Guilds of London Art School

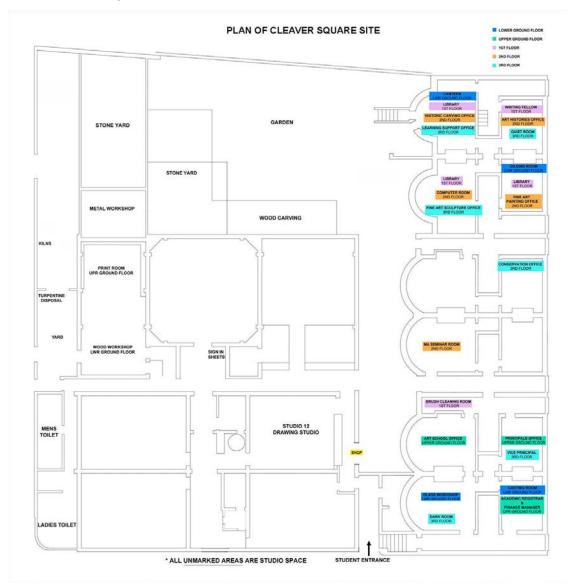


Opening Hours	Monday	08:45 through to 20:00
Cleaver Square	Tuesday	08:45 through to 20:00
	Wednesday	08:45 through to 20:00
	Thursday	08:45 through to 20:00
	Friday	08:45 through to 18:00
Opening Hours	Monday	08:45 through to 18:00
Kennings Way	Tuesday	08:45 through to 18:00
	Wednesday	08:45 through to 18:00
	Thursday	08:45 through to 18:00
	Friday	08:45 through to 16:30

Location & Orientation



Plan of Cleaver Square



The Art School Office During term time, the Art School Office is open for casual enquiries

at the following times:

	Morning	Afternoon
Monday	09:30-12:30	14:00-16:00

	Tuesday	09:30-12:30	14:00-16:00		
	Wednesday	09:30-12:30	14:00-16:00		
	Thursday	09:30-12:30	14:00-16:00		
	Friday	09:30-12:30	14:00-16:00		
	staff outside of tl	• • •	ents with Art School Office appointment please call guildsartschool.ac.uk.		
Meeting Rooms	There are usually two meeting rooms available for students to book for Art School business, or activity relating to the course. Should social-distancing rules relax, please contact the Art School Office to enquire about booking.				
Art School Shop	The shop is located at Reception, and is open throughout the day (except for one hour at lunchtime). It is stocked with essential items such as:				
	 Paper, pencils, charcoal & other drawing materials Brushes Canvas Notebooks and sketchbooks Oil & acrylic paints Specialist tools 				
	A complete list of art materials for sale and prices is available on Art School Shop page of Moodle, and in the shop itself. Only Contactless Payment is accepted. You should also acquaint yourself with London's art suppliers, some of which are listed here:				
	CornelissenStuart Stevenson				

Green & Stone

London Graphic Centre

Atlantis

The Library



The Sackler Library, situated across three rooms on the first floor of the terraced houses, holds a collection of books, journals and magazines to support all taught programmes in the Art School. You will receive a full library induction from the Librarian, Harriet Lam, at the start of your first term at the Art School; and on-going research and study support is offered through both scheduled, course-specific workshops and one-to-one drop in sessions.

Library opening hours	Monday	09.00 – 19.00	
(term time only)	Tuesday 09.00 – 19.00		
	Wednesday	09.00 – 19.00	
	Thursday	09.00 - 19.00	
	Friday	10.00 - 17.00	
Library Catalogue	The library catalogue is available to access online at:		
	https://libcat.cityandguildsartschool.ac.uk/		
Borrowing	You will automatically be given a library account on enrolment, which entitles you to borrow:		
	Up to 10 books for 2 weeksUp to 3 DVDs for 7 nights		
	Please present your student ID card to the librarian or evening library assistants to borrow items.		
	Items requested by another student must be returned within 1 week. Items can be renewed if they haven't been requested by another student. All journals and magazines are for reference use only and may not be removed from the library. Books should be returned to the librarian or evening library assistants during library opening hours.		
Fines	Late fees are not charged; however, please note that all items that		

	you borrow from the library are your responsibility and that others		
	may need access to the same material. You will be charged the full replacement cost of any item that you lose, damage or fail to return within one month of borrowing, plus an administration fee of 10% of the value. As a small library we generally only hold single copies of each title, and it is important that books remain available for all library users.		
London Library	www.londonlibrary.co.uk		
	The Art School holds an institutional membership to the London Library. BA, Diploma and MA students can request to borrow London Library books. Please note that fines will be charged should these not be returned in time.		
	Although the Art School Library does not directly subscribe to any electronic resources, you can request articles from the London Library's online resources (such as JSTOR). Please ask the librarian for more information.		
Portfolio Collection	The Library also holds a collection of historic portfolios, mostly relating to ornamental and architectural design. Please speak to the Librarian for more information.		
Library environment	Please respect your fellow students by turning mobile phones to silent whilst in the library, and keeping noise to a minimum in the quiet study room. Only bottled water is allowed in the library. Please do not bring any other food or drink into the library as it may damage the books.		
Suggestions	We welcome your input regarding the library's collections. Feel free to make any purchase suggestions, either by email or in person.		

Computer Room



The Computer Room is on the second floor of the terraced houses, above the Library. There are additional computer facilities in the Foundation building and in the Library. The Computer Room is also where IT staff are based. Joe Hale is both a Tutor in Digital Media and Digital Media Technician. His current working hours are Thursdays 10:00-18:00 during term time. Chris Halliwell_is the IT Manager and is available 09:00-17:00 on all other days.

		_,,	
Opening hours (term	Monday	09.00 – 20.00	
time only)	Tuesday	09.00 – 20.00	
	Wednesday	09.00 – 20.00	
	Thursday	09.00 – 20.00	
	Friday	09.00 - 18.00	
Staffed hours*	Monday	09.30 – 17.30	
	Tuesday	09.30 – 17.30	
	Wednesday	09.30 – 17.30	
	Thursday	09.30 – 17.30	
	Friday	09.30 – 17.30	
	*The IT staff do not have fixed times when they offer student facing support. You can ask for assistance at any time staff are available, but you are also welcome to arrange a time with them in		

advance.

Equipment Loan

The Art School DSLR cameras and tripods are available for loan from Reception, as is a projector. Items must be returned to Reception by the end of the day.

A photographic lighting kit is available for loan from IT Services, as is other equipment including media players, an audio amplifier, a graphics tablet, another projector, card readers, cables, adaptors

and so forth. This is not a comprehensive list of what is available

and it would be best to discuss your needs with the IT staff on a project by project basis. All equipment loaned by IT is provided on a first come first served basis and may be booked in advance. Any equipment that is damaged or lost whilst in your care must be replaced, and should not to be taken off Art School premises under any circumstances.

Printing & photocopying

Multifunction Printers/Photocopiers are located in the Computer Room, Library and Foundation building. Print jobs sent to the "CGLAS Follow Me" queue can be retrieved from any of those machines. The printers can also scan to email, although you will typically find the flatbed scanners offer you greater control over the result.

You can associate your ID card with the printer card reader in order to expedite logging in to retrieve your jobs, but you can also log in by entering your network account credentials directly on the touchscreen. The printers will handle a variety of paper types and thicknesses, but non-standard papers and acetates should always be fed via the bypass tray, and please consult the IT staff first.

You can top up the balance of your print account at Reception.

Saving your work

You are ultimately responsible for saving and backing up your work. If you would like advice on saving / backing up, please ask the IT staff. Please do not store files you need on the open access machines. If you do this the file is at risk of deletion should the machine fail, and you will not be able to access your files without also having access to that particular computer. Network storage shares are provided to allow secure, short term storage of your data on the network, thus making it accessible from all campus computers. Use of this will be covered in greater detail in the IT induction.

The Drawing Studio



The Drawing Studio focuses on the diverse applications of drawing that can both inform and stimulate the development of your practice as artists and crafts specialists. Timetabled day and evening classes provide opportunities to engage with drawing through a range of ideas and approaches, in response to a variety of subjects, including the figure. Specialist drawing tutors provide structure and focus for each drawing class, specific to the requirements of your course, whilst building on your individual abilities and experience. Elective drawing seminars, workshops and lectures, staffed by visiting tutors, artists and crafts specialists are also arranged at different times during the academic year. The Drawing Studio door and noticeboard as well as Moodle will display the timetable of all the drawing classes, as well as inform you about Drawing Studio activities. Whilst the Drawing Studio is a facility open to all students, priority is given to those who are timetabled to attend classes as a part of their course.

The Print Room



The Art School has a well-equipped Print Room to which all students have access. With full time technical support students are encouraged to make full use of the facilities.

Opening hours

Monday to Friday, 09.30-16.30

Equipment

- Off-set lithographic press for plate printing
- Screen-printing vacuum beds and darkroom UV exposure unit
- Etching presses for intaglio work

Aims & Objectives

Print Room staff aim to:

- provide the technical means to develop students' potential in print as a creative process;
- differentiate between different methods of printmaking;
- help the development of innovative ideas within printmaking;
- an understanding of the historical development in printmaking.

It is important to gain a sense of printmaking as a means of expression and to exploit the various techniques. We encourage students to explore the potential of the medium to the full and to develop personal ideas, rather than to stick within the stringent boundaries of project requirements. Self-initiation is strongly encouraged and is essential in developing an aesthetic awareness and knowledge of image-making possibilities. As part of your Print Room experience, you will be expected to relate and translate studio work into print, for example by using etching, silkscreen, transferring photocopies, offset etching, monotype and monoprint. Experimentation and multimedia printmaking will help to resolve ideas within a given objective. Work is supervised at all times and advice is always readily available from experienced and professional staff. Printmaking will equip you with valuable technical, creative and professional skills while helping you to meet the demands of the current market.

Print Room H&S

Health & Safety in the Print Room is very stringent. All of these safety instructions must be read and the Health & Safety book

signed by students using the Print Room. Students must make themselves aware of the codes of practice, which are on the walls in the Printmaking Studio. All materials, tools and equipment must be cleaned at the end of each session. Remember, a clean room makes a clear print.

General Health & Safety Guidelines

- Familiarise yourself with the location and operating instructions of the fire extinguishers and the First Aid box, including eye washes
- Goggles must be worn when using the spit-bite technique
- Hands must be washed after inking and before handling the press blankets
- Press and acids must not be used unsupervised; acids are only prepared by staff and fellows
- Hot plate controls must not be adjusted
- Pressure on the presses must not be adjusted
- The metal guillotine must not be operated by students
- Music is prohibited in the Print Room

The Printmaking Studio houses a wide range of potentially dangerous machinery and chemicals. Protective masks and goggles must be worn where specified and hands should be washed after each session and always before eating and drinking. Hands, hair and loose clothing should be kept clear of all machinery when in use. If a piece of machinery is malfunctioning do not attempt to correct the fault yourself. Call a technician or member of staff immediately.

When using the aquatint box you must wear a protective mask. In the long term, the rosin dust can do damage to the throat and lungs. When melting rosin dust on a plate make sure that the fume cupboard is closed.

Students should never handle acid bottles or baths. Only staff should deal directly with any acid or chemical mixtures. Acid baths should only ever be used in the presence of a member of staff.

Corrosives & Irritants Be aware that corrosives and irritants can cause severe burns. In any emergency situation call the first aiders immediately and, if necessary, dial 999 for the emergency services.

Inhalation

Vapour in high concentrations is extremely irritant and corrosive to the respiratory tract. Severe over-exposure will result in coughing and wheezing, shortness of breath and chest pain. It may also cause lung damage. Protective respiratory masks may be obtained from the Art School shop.

Skin Contact

Liquid causes irritation and burns following prolonged skin contact.

	There is no evidence of skin absorption occurring. If affected wash well with water and remove contaminated clothing. Protective PVC clothing, rubber boots/gloves should be worn.
Eye Contact	Liquid causes severe burns to the eyes which may result in permanent damage unless it is removed immediately. Both high and low vapour concentrations may also cause eye irritation. If affected the eye(s) must be irrigated immediately with clean water, forcing the eye open if necessary. Continue washing the eye for fifteen minutes. Protective goggles or a face shield should be worn.
Ingestion	Ingestion of nitric acid and its solutions will cause local corrosive injury to the tissues contacted. The severity of the injury will be dependent on the strength of the solution involved. Nitric acid is of relatively low systemic toxicity. If affected wash out mouth immediately with water.


Wood Workshop



The Wood Workshop is open for students from all departments across the Art School to use as part of their study. The workshop supports the fabrication of both art and design work, and teaches the making of practical constituents such as stretchers, plinths, and stands for modelling. Furthermore, it is a place where students can test new ideas and develop working methodologies as part of their ongoing experimentation and research within their chosen subject area.

Opening hours (term time only)	Monday	09.30-13.00	14:00-16:30
	Tuesday	09.30-13.00	14:00-16:30
	Wednesday	09.30-13.00	14:00-16:30
	Thursday	09.30-13.00	14:00-16:30
	Friday	09.30-13.00	14:00-16:30
Equipment	The workshop is equipped with a good range of machinery for both woodworking and joinery, including sawing, sanding and planning equipment, tools for stretcher and frame making, and a variety of hand tools which are available for loan.		
Wood Workshop Health & Safety	Students are required to complete a Health & Safety induction covering safe working practices within the workshop, including methods and processes for working with materials. Inductions are carried out either as part of subject courses, or individually as required.		

Darkroom



There is a small darkroom on the third floor for traditional black and white analogue photography. The darkroom is managed by Nick Middleton and after inductions are completed students may use this facility on a first come first served basis.

Glass Workshop



The Glass Workshop is open for students from all departments across the Art School to use as part of their study. In the workshop students are supported in learning and using techniques and processes relating to the use of glass as a creative medium. In line with the Art School's other workshop areas, it is a place where students can test out new ideas and develop working methodologies as part of their ongoing experimentation and practical research within their chosen subject area. Additionally, the workshop provides a programme of lessons devised for specific courses. This includes sessions on processes and techniques relating to the creative use of glass for first year BA and MA Fine Art students, and introductory sessions for all Foundation students.

Opening Hours		Morning	Afternoon
	Monday	09.30 - 13.00	14.00 – 16.30
	Tuesday	09.30 - 13.00	14.00 – 16.30
	Thursday	09.30 - 13.00	14.00 – 16.30
Equipment	The workshop is equipped with:		
	glass kiln		

- glass grinder
- linisher
- work benches
- sandblaster
- a range of bench & hand tools

Glass Workshop Health & Safety

Students are required to complete a Health & Safety induction covering safe working practices within the workshop, including methods and processes for working with materials. Inductions are carried out either as part of subject courses, or individually as required.



The Metal Workshop is open for students from all departments across the Art School to use as part of their study. In the workshop students are supported in learning and using techniques and processes relating to the fabrication of works in metal and metal casting and finishing. In line with the Art School's other workshop areas, it is a place where students can test out new ideas and develop working methodologies as part of their ongoing experimentation and practical research within their chosen subject area. Additionally, the workshop provides a programme of workshop sessions as is relevant. This includes metal fabrication techniques (including welding) the exploration of techniques and methods of construction and introductory sessions for metal casting.

Opening Hours		Morning	Afternoon
	Monday	10.00 - 13.00	14.00 - 17.00
	Thursday	10.00 - 13.00	14.00 - 17.00
	Friday	10.00 - 13.00	14.00 – 17.00

Equipment

The workshop is equipped with:

- electric arc welding and plasma cutting machines
- fume extraction
- bench and hand tools
- personal protective equipment
- foundry equipment

Metal Workshop Health & Safety

Students are required to complete a Health & Safety induction covering safe working practices within the workshop, including methods and processes for working with materials. Inductions are carried out either as part of subject courses, or individually as required. Steel Toecap boots must be worn at all times.

Student Life & Experience



Student Voice

The student voice is vital to the Art School's culture of lively self-reflection and evaluation. All students participate in termly Student Fora, which are organised department by department. In addition each class will elect student representatives who attend Boards of Studies and the Art School Student Representatives meeting, each term. Students are also elected to sit on variously: Academic Board; and Site & Environment Sub Committee.

Chair of Students

Elected by the student body each June, the Chair of Students serves from 1 October through to 30 September. As with the Art School's Fellowship positions, it is an unpaid post, though access to facilities and expertise is made available throughout the term of office. The Chair of Students will usually be appointed to the Board of Trustees for the Art School charity.

Electoral Register

Students have an important role to play outside of the Art School both as practitioners and, as appropriate, as part of the electorate. While UK residency and UK (or Irish or qualifying Commonwealth) citizenship are necessary to vote in a General Election, the rules for Local Elections are more liberal. If a student has British, Irish, Commonwealth or EU citizenship, they should be eligible to vote in Local Elections and, if living in London, the Mayoral Elections. The Art School encourages students to register to vote and be active participants in democracy wherever they can.

Student Ambassadors	Students often act as ambassadors for the Art School at various events, such as Art16 and Livery Company dinners.
Student employment	The Art School provides some opportunities for employment at Art School events such as London Craft Week, on and off site, and in the Library.
Project Man Band	Each year, under the stewardship of Nina Bilbey, students come together to play music as the Project Man Band.
Sugar Pot: Art & Cake	Local café Sugar Pot provide healthy, organic lunches, snacks and drinks, locally-sourced where possible, from <i>Art & Cake</i> , based at the Art School's main site. Open from 9am to 3:30pm, Monday to Friday during the main term dates.
Prizes	There are a significant number of competitions and prizes for students to enter.

Part Four: Access to Learning

Student Support & Services



Rights & Responsibilities

This section of the handbook will tell you about both your rights within the Art School, and the responsibilities that you have towards the Art School, its staff and your fellow students. In general, you must not: behave in any way that disrupts or adversely affects the conduct or reputation of the Art School, stop others from enjoying the full facilities that the Art School offers, inhibit freedom of speech, bring a firearm or any other offensive weapon onto School premises, engage in racial, sexual or other forms of harassment of any member of the Art School.

Identity & Access Card The Art School Identity & Access Card is the electronic entry card which gives you access to the premises during the Art School opening hours. It also records your attendance and will be used as an official register: in the case of an emergency, such as a fire, this register will be used to determine your presence in either building.

Usage

- You must tap in with your *Identity & Access Card* on the entry pad every time you arrive at either building.
- You must tap out with your *Identity & Access Card* on the entry pad every time you leave either building.
- Failure to use the *Identity & Access Card* as instructed will

result in an inaccurate attendance record and register.

- The *Identity & Access Card* will not allow entry outside of Art School hours.
- The *Identity & Access Card* will not allow exit from the building after the official closing time.
- At the end of your studies you must surrender your *Identity* & Access Card to the Art School; failure to do so will incur a cost of £20.

Loss

Should you lose your *Identity & Access Card*, you must report the loss immediately by emailing <u>admissions</u>. Not only will swift action prevent misuse of your card but it also allows for the speedy reissue of a replacement. Unfortunately, as the *Identity & Access Card* are not cheap, will incur a cost of £20 for a replacement.

NUS /Card

You may also wish to apply for a https://www.totum.com card from the NUS (National Union of Students), which comes with 1-year free ISIC (International Student Identity Card). For a small cost this will also help you to get discounts in various outlets, and may be recognised more widely than your Art School ID, particularly abroad.

Attendance

It is essential that you attend all scheduled sessions on time as poor attendance and lateness will affect both your performance and results and that of others. Your attendance will be monitored via your identity & access card, as described above, throughout your time at the Art School.

Sickness

If you are ill and cannot attend for whatever reason you must notify the Art School by contacting Reception on extension 214, via (+44) (0) 7091 1687) as soon as possible. As with work, if you are ill for longer than seven consecutive days you should provide a medical certificate (or fit note) from your GP.

Timeliness

Travelling in London can be problematical and it is easy to become delayed. For those sessions that are time sensitive (eg, lectures) please try to leave plenty of time for travel. You are asked to arrive at your Art Histories lectures 5 minutes before the designated start time. It is at the discretion of the tutor holding the session whether or not to admit latecomers.

Site Access

You are required to use your *Identity & Access card* to access Art School premises by swiping the card at the front doors. Should you enter the building with other students in a group then you must each swipe in with your own *Identity & Access card*.

If you forget your card, please use the buzzer and a member of staff at Reception or the Art School Office will let you in once you have identified yourself and signed in.

The system has been installed to enhance campus security and to

Part Four: Access to L	earning, Student Support & Services intruders gaining access to the buildings; please be sure to keep your <i>Identity</i> & <i>Access card</i> on you at all times when on the premises. All external visitors must sign the registers at reception on entering and leaving the buildings
Security of personal property	You are responsible for the safety and security of your personal property. All personal property is brought onto campus entirely at your own risk and the Art School does not accept liability for any loss or damage to property, however caused. Any thefts or damage to personal property should be reported immediately to the Art School Office.
Post	You should not have mail or parcels delivered to the Art School and the Art School will not take responsibility for any deliveries.
Emails	To adhere to data protection legislation the Art School will only communicate with you via the @cglas.ac.uk account provided. To ensure you know your Art School email address and how it functions, you will have received a brief induction at enrolment. All correspondences from the Art School, including the Office, Library, IT and your tutors will come via the CGLAS account, so it is vital it is checked on a regular basis. If it is easier for you to manage, it is possible for you to set your Art School account to automatically forward all emails to another account.
Working practices	Wherever you are in the building, whether you are in a studio, workshop or communal space, please treat it and the other occupants of the building with respect and consideration. You have to be aware of the Health & Safety implications of what you are doing and put neither yourself nor others at risk. In extreme cases, failure to operate in accordance with Art School policies may result in severe disciplinary action.
	Every Friday at 15.30 all students are asked to tidy the studios. In addition, all students should clear away at the end of every day.
Childcare	The Art School does not provide childcare facilities. On Health & Safety grounds students are not permitted to bring their children into the Art School at any time.
Pets	The Art School environment is not conducive to having pets on the premises. Please keep your pets at home.
Health Care	If you have not yet done so, it is vital that you register with a local GP. If you need advice please see the Office Manager. It will also be helpful for you to find out where your local dentist is. Full time students may be exempt from prescription charges. Please let the Art School Office know if you are experiencing difficulties.
Access to Learning	 Our key objectives are to: Assist students to access their learning Enable students to participate in course activities Help to support students' wellbeing

We adopt a whole institution approach to supporting students, from application through to interview, enrolment and beyond. We believe that by informing and training staff and involving staff in the plans we make for student access to learning, asking for staff and student feedback and reflecting on our methods, we can achieve the best possible, reasonable assistance for our students, to provide an integrated, equal, inclusive platform for learning for all students enrolled at City & Guilds of London Art School, the Access to Learning Department provides:

- Advice & support for health conditions
- Advice & support for mental health, anxiety & depression
- Course-based Needs Assessments
- Assistance with Disability Support Allowance applications
- Personal Learning Plans
- Support for learning
- Support for disability
- The Learning Mentor
- Counselling
- Advocacy
- Pastoral support
- General advice & information

Any student, at any point in their program, can register with Access to Learning. Registering your information allows us to observe our duty of care and the effective safeguarding of your rights to disclosure and confidentiality.

If you have any particular needs or support issues, early disclosure is essential to ensure the timely provision of any appropriate advice or assistance. Any Access to Learning enquiries can be sent to: access@cglas.ac.uk

Frequently Asked Questions

How can I inform the Art School of my situation/needs? If you have enrolled, and know that you will need some help with writing, or are worried that a long-term condition means you need to make regular doctors' appointments and you might be late, what should you do? You should first inform the Art School of your situation or specific needs in one of the following ways:

- disclose your situation on your Application or Enrolment Forms
- send a completed Access to Learning Form, from Moodle to:

Access to Learning

City & Guilds of London Art School

124 Kennington Park Road, London SE11 4DJ

- email <u>access@cglas.ac.uk</u>
- talk to your Pastoral Tutor, who will advise you and/or, with your permission, refer you to *Access to Learning*
- talk to your Personal Progress Tutor, or your Head of Department, who will advise and/or will, with your permission, refer you to Access to Learning

Will my information be treated as confidential? The Art School respects your right to confidentiality in relation to your disclosure. We will not give out information about your situation or your needs unless you give us permission to do so.

What happens after I have disclosed/ completed registration with Access to Learning? On receipt of the information you have provided, Access to Learning will email you to arrange a meeting in the first few weeks of the term. The meeting will discuss and identify the type and level of assistance required and what the Art School may be able to provide.

There will be a formal assessment following the meeting to confirm arrangements for assistance, if it is required.

There may be another meeting with you to complete a Learning Plan or an Access Plan, depending on your situation. This Plan will set out any specific requirements agreed with you and will be used to ensure that you are provided with the agreed adjustment or support identified.

What should I do if I am planning to apply for Government DSA funding?* Please contact Access to Learning so that we can advise you on making an application. You will need to supply specific information to apply for DSA funding:

- For a specific learning difference such as dyslexia:
 Evidence in the form of a post-16 diagnostic assessment, in
 English, from an educational psychologist or suitably qualified specialist teacher
- If you have a disability:
 Provide a diagnostic assessment from a relevant professional
- If you have an on-going situation or health condition that impacts upon your access to learning, making, your wellbeing or attendance:

Provide diagnostic and/or valid documentary evidence of your situation or condition, (such as a letter from your GP or specialist)

Remember not all students are able to apply for DSA funding: Foundation students, International students and students enrolled on Diploma courses are not funded by Student Finance DSA.

*Disabled Student Allowance. We encourage and assist students with a recognised condition and valid supporting documentation to apply for government funding wherever possible. Students with a valid diagnosis for conditions such as dyslexia, Chronic fatigue syndrome (CFS/ME), depressions, and many others, are recognised as eligible for DSA. Students enrolled on BA or MA courses can apply online at: www.yourdsa.com

Would tutors and technicians need to know about my situation? Some staff members may need to know about your situation so that they can provide you with the appropriate assistance or support. It may be necessary to inform other tutors of any relevant information regarding your Learning or Access Plan to ensure you receive what you need to engage with the course. Disclosure is discussed and agreed with you in advance.

I have never been diagnosed with a learning difficulty, but feel that I need some extra advice, support or help, what should I do? Email or visit Access to Learning to discuss your concerns and speak to your Pastoral Tutor for advice.

I need confidential advice that isn't listed above and I would rather discuss it before registering with Access to Learning what should I do? You don't need to be Registered with Access to Learning to obtain help and advice; email or visit Access to Learning to discuss your concerns.

I have a situation or condition that impacts upon my experience /learning /wellbeing what should I do? We always recommend you share this information with your Pastoral Tutor. Email or visit Access to Learning to discuss your concerns.

How will staff be told about my situation? Where required, staff members will be informed about your needs via the Learning or Access Plan made after your first meeting. We may also e-mail, phone or meet with them, if appropriate. With your permission we might email your tutor and arrange a meeting to discuss your Learning or Access Plan.

What if I don't want anyone to know about my situation? You may choose to keep all information about your situation, condition or Learning or Access Plan entirely confidential so that information cannot be disclosed to any other person. It is your right to do this; but please be aware that the Art School will be restricted in its ability to meet your needs if you do so.

Is there ever a time when disclosure may occur without my permission? In case of an emergency, or if there are concerns about the health, safety and/or the wellbeing of you, another student or student group, our Duty of Care will be observed and this may result in disclosure to an appropriate person.

Access to Learning Team

Head of Access to Learning

Teresita Dennis <u>access@cglas.ac.uk</u>

Availability Mondays 09:30-16:30 term time

As well as being the Head of Access to Learning, Teresita is a Senior Lecturer on MA Fine Art and a practising artist.

Teresita is trained to support students to access and participate in their education. Working one-to-one with students and with the core teaching, technical and administrative staff, in order to offer practical solutions, advice and strategies for students who declare a need. Teresita will advise on all matters related to or impacting upon the student's ability to access learning and participate in art school work and life and will liaise between individual students and their Departments within the School, to help establish the most supportive infrastructure, to enable the student to manage more

effectively, their individual situations in relation to their studies. Teresita can also arrange for assistance/support and adjustments, where appropriate and possible, for students registered with the Access to Learning Department.

The Learning Mentor

access@cglas.ac.uk

The Learning mentor works with a range of special educational needs and disabilities; enabling students to access learning, overcome barriers to learning, and achieve their best. Our Learning Mentor understands the impact dyslexia and other learning difficulties can have on self-esteem and achievement at all levels of the educational system. Working with students who need help to meet some of the written requirements of their course, especially those who cannot, for whatever reason, access DSA funding to support their learning.

Specialist Tutors

access@cglas.ac.uk

Students in receipt of DSA funding for one-to-one non-medical support are able to access tutorials, on- or off-site, by arrangement with their DSA designated provider. Occasionally, a student may choose to self-fund this type of specialist support.

Counsellors

access@cglas.ac.uk

The Art School does not have a counselling service for students, though we do publish a list of affordable options in the local area: please see Moodle for further information and other useful links.

Through the provision of placement opportunities for final year trainee therapists from the Centre for Freudian Research (CFAR), there is limited access to on-site counsellors at a very low cost. In spite of being trainees in Lacanian methods, all the therapists are highly qualified and experienced in their chosen field. They come into the Art School during the day and some evenings by appointment, to see students in the Art School building during term time, and we have a quiet and private room for the sessions to take place. The service is completely confidential and all the trainees are recommended and supervised by CFAR. There is no discussion between Art School staff and the therapists except in a situation where there is serious concern for a student's welfare, in which case Access to Learning will be contacted. It is between the student and the therapist to decide how often they may meet, but students are asked to arrive for their appointment on time and to contact the therapist at least 24 hours before an appointment if they are unable to attend. There is a minimum charge of £3.00 for each session at the student's discretion, which should be given to the therapist at the start of each session.

Royal Literary Fellow writingfellow@cityandguildsartschool.ac.uk

The Art School is privileged to participate in a scheme with the Royal Literary fund where each year a writer in residence is awarded a placement with the Art School funded by the RLF. They are based at the Art School for two days per week to offer help and advice to students with writing, whether that is essays, applications, letters, project reports or CVs. Please note, the Writing Fellow is not trained to work with students with dyslexia.

Pastoral Tutors

Each student is appointed a Pastoral Tutor at the start of the year. He or she is there to provide you with a contact should you need advice or want to talk about something that is troubling you that is impacting on your studies. Your Pastoral tutor will email you for an initial meeting in the first term and again later in the year. You will have their email address if you need to see them at any point during the year, you may see them regularly, if it helps you.

Personal Progress Tutors

Undergraduate and Postgraduate students are appointed a Personal Progress Tutor at the start of the year, while Foundation students will be allocated theirs on specialisation. Your Personal Progress Tutor provides tutorials on your work and will advise, support and monitor your progress throughout the year. If you are having any difficulties with your work or experience in the Art School you can discuss this with your Personal Progress Tutor and they can advise you.

Finance



Payment of fees & other charges

Tuition fees are the Art School's main source of income.

While some of you receive Student Loans, bursaries or other financial awards for part of your fees, you remain responsible for the payment of your fees in full.

All fees are payable on or before the first day of the year. Students cannot be allowed to begin or continue attendance at the Art School if they have unpaid fees. The Art School reserves the right to charge a re-submission fee to cover the cost of representing cheques.

You are fully liable for the timely payment of tuition fees and all other fees associated with your course.

If you are enrolled on the basis of a sponsor it is your responsibility to make sure they make the necessary payments. The Art School reserves the right to charge you directly if the sponsor subsequently fails to pay.

If at any point you have any financial difficulties please discuss the matter immediately with one of the Art School's office team.

All students must clear their debts before the end of the year.

No student will be assessed while owing funds to the Art School. Without assessment you cannot be awarded your qualification.

Grants, financial awards & hardship

Each year, the Art School provides financial support to students through grants and financial awards.

Prizes

Each year a number of prizes are awarded to outstanding students. These prizes and their values are subject to change and tend to

vary from year to year. Prize winners are normally announced at the Foundation Private View in May, when the final grades are posted at the end of June for BA students and in September for MA students.

Council Tax

As a full time student you may be exempt from paying Council Tax; if this is the case, please complete and submit a Council Tax Letter Request form, from the Art School Office.